

STANDARD FEATURES

Actuation: Pressure Sense Technology; Tri-Failsafe

Voltage: 12/24VDC Voltage Sense Input Current: 20 mA at Rest, 115 mA Active Lock Output: SPDT, 3 Amp @ 30VDC

Alarm Shunt/Status Output: SPDT, 3 Amp @ 30VDC

Accessories Include:

10 ft. cable and connector; PT-2U Armored Power Transfer Loop



Standard length, 36"

	MODEL	FINISH	LIST PRICE
	PSB560V	628 Aluminum Anodized	363.00
	PSB560Y	Black Anodized	363.00
	PSB560S	629 Bright Stainless Steel	492.00
	PSB560U	630 Brushed Stainless Steel	492.00

Bars for wide doors

42 Bar for 42" Door. May be field cut.	N/C
48 Bar for 48" Door. May be field cut	N/C
Ex: PSB560V-42	

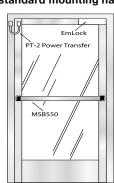


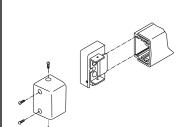
	ACCESSOR	IES	LIST
	500GL-KIT	One glass door mounting kit with adhesive for eight to ten bars	244.00
500GL-MB One glass door mounting kit without adhesive		135.00	
	500-SK	Shim kit used to raise bar from door. Recommended for wood or hollow metal doors with uneven mounting surface.	25.00

Power Transfer:

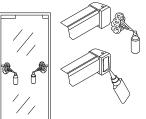
PT-3V	Stainless steel armored loo	o with aluminum surface wire	gunction box	47.00
-------	-----------------------------	------------------------------	--------------	-------

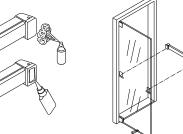
Standard Installation with standard mounting hardware





500GL Kit Glass Mount Installation





1. Assemble kit

2. Apply Adhesive

3. Mount





STANDARD FEATURES

Actuation: 1/8" total bar movement for mechanical switch actuation

Contact: SPDT, 5 Amp @ 30VDC (2nd switch optional) **Accessories include:** PT-2U Power Transfer Loop

Standard length, 36"

MODEL	FINISH	LIST PRICE
MSB550V	628 Aluminum Anodized	225.00
MSB550Y	335 Black Anodized	333.00
MSB550S	629 Bright Stainless Steel	373.00
MSB550U	630 Brushed Stainless Steel	373.00

2 SPDT Contacts

ADD 30.00

Add "2" for 2nd mechanical switch for dual-failsafe redundant operation; alarm shunt; or monitoring output. Ex: MSB550-2V

Bars for wide doors

42 Bar for 42" Door. May be field cut.	N/C
48 Bar for 48" Door. May be field cut	N/C

EXIT MECHANICAL SWITCH - OUTDOOR WEATHER RESISTANCE

count Code

PUSH TO EXIT
Field Applied Sign
with green letters



STANDARD FEATURES

OUTDOOR, WEATHER RESISTANCE

Water Sealed Switches

Actuation: 1/8" total bar movement for mechanical switch actuation

Contact: SPDT, 5 Amp @ 30VDC (2nd switch optional) **Accessories include:** PT-3V Power Transfer Loop, 2 SPDT

Contacts included

Standard length, 36"

MODEL	FINISH	LIST PRICE
MSB550VW	628 Aluminum Anodized	363.00
MSB550YW	335 Black Anodized	363.00

Bars for wide doors

42 Bar for 42" Door. May be field cut.	N/C
48 Bar for 48" Door. May be field cut	N/C
Ex: MSR550\/\/-42	